

A300A Air Transducer

Part Number: H2KA300KA1CD00

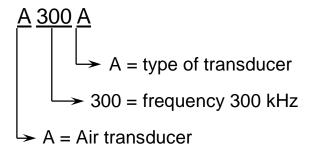


1. Introduction:

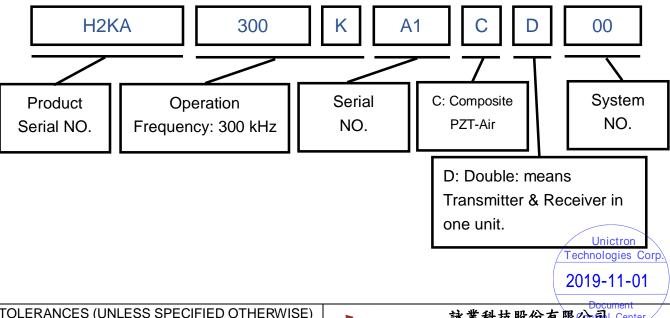
Unictron's A300A ultrasonic transducer is designed to deliver outstanding performance at around 300 kHz frequency. The transducer works as a signal transmitting and receiving unit. This ultrasonic transducer is particularly suitable for double layer detection, edge detection and web guiding, splice detection, label detection and proximity measurement, etc. It will work reliably regardless of materials under detection, for example: paper, glass, transparent plastics, shiny metal, cardboard, etc.



1.1 Model name

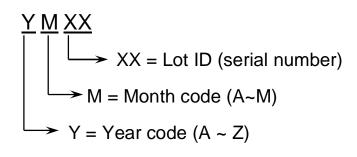


1.2 Part number: H2KA300KA1CD00



					\	\	
`	SPECIFIED OTHERWISE)				詠業科技股份有	限公司	ument I Center
$X = \pm$ $X.X = \pm$ ANGLES = \pm			Unict Technologie	Corp.	Unictron Technolog Website: www.unic		
SCALE: free	UNIT : mm	THIS	SPECIFIC	CATION	IS THE PROPER		UNICTRON
DRAWN By : Sam Chen	CHECKED BY: Long Chen	TECHNOLOGIES CORPORATION AND MAY NOT BE REP					
DESIGNED BY: Bryant Liao	APPROVED BY : Jeff Chang	OR USED IN WHOLE OR IN PART WITHOUT WRITTEN PERIFROM UNICTRON.			EKINIOOION		
TITLE: A300A Air Transducer		DOG	CUMENT	Н	12KA300KA1CD	000	REV.
			NO.				В

1.3 Marking



Year	Y code	Month	M code
2017	S	Jan	A
2018	T	Feb	В
2019	U	March	С
2020	V	April	D
2021	W	May	Е
2022	X	June	F
2023	Y	July	G
2024	Z	August	Н
2025	A	Sep	J
2026	В	Oct	K
2027	С	Nov	L
2028	D	Dec	M

(I . O not involve the code)

2. Electrical Characteristics:

2.1 Major electrical characteristics and testing conditions

Characteristics	Specifications	Unit	
Operation frequency	300	kHz	
Overall sensitivity *	min. 1.8	V_{p-p}	
Capacitance (@ 1kHz, 1Vrms)	1300 ±20%	pF	
Directivity (half angle @-6 dB)	5	Degree	
Maximum driving voltage	50	V_{p-p}	
Insulation Resistance (@ 100V DC)	100 (min.)	Mega Ohm	

^{*} Note: 1. Measured at 25±3°C, 45 to 60% RH.

- 2. Testing circuit setup: Driving signal: 10Vp-p, 300 kHz, burst number= 5 pulses, drive interval: 3.33ms, gain of receiving circuit: 60 dB
- 3. Dimensions of reflecting metal plate: 100x100mm, reflection distance: 100mm

Unictron
Technologies Corp.

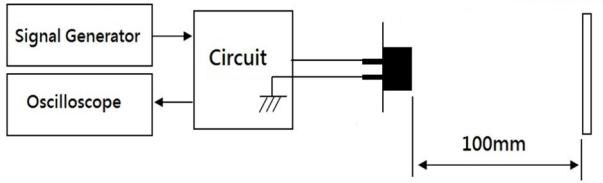
				\ D	/
TOLERANCES (UNLESS X = ± X.X = ± ANGLES = ±		Unict	CON es Corp.	詠業科技股份有限公司 Unictron Technologies Corp Website: www.unictron.com	oration
SCALE: free	UNIT: mm	THIS SPECIFIC	CATION	IS THE PROPERTY OF	UNICTRON
DRAWN By : Sam Chen	CHECKED BY: Long Chen	TECHNOLOGIES CORPORATION AND MAY NOT BE REPR OR USED IN WHOLE OR IN PART WITHOUT WRITTEN PER			
DESIGNED BY: Bryant Liao	APPROVED BY: Jeff Chang				LINIOSION
TITLE : A300A Air Transducer		DOCUMENT	Н	2KA300KA1CD00	REV.
		NO			R

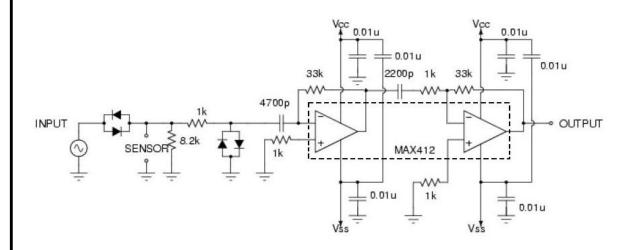
2.2 Performance testing

Typical setup for sensitivity measurement

Reflection metal plate

100x100mm





Circuit

Drive signal:

10 V p-p; Frequency=300 kHz; Driving Interval=3.33ms; Pulse n=5;

Gain of receiving circuit: 60 dB

Unictron Technologies Corp.

2019-11-01

TOLERANCES (UNLESS SPECIFIED OTHERWISE))
---	---

 $X.X = \pm$

X.XX =

 $ANGLES = \pm$

HOLE DIA = ±

SCALE: free

UNIT: mm

CHECKED BY: Long Chen DRAWN By : Sam Chen

DESIGNED BY: Bryant Liao APPROVED BY: Jeff Chang

詠業科技股份有限公司 Center

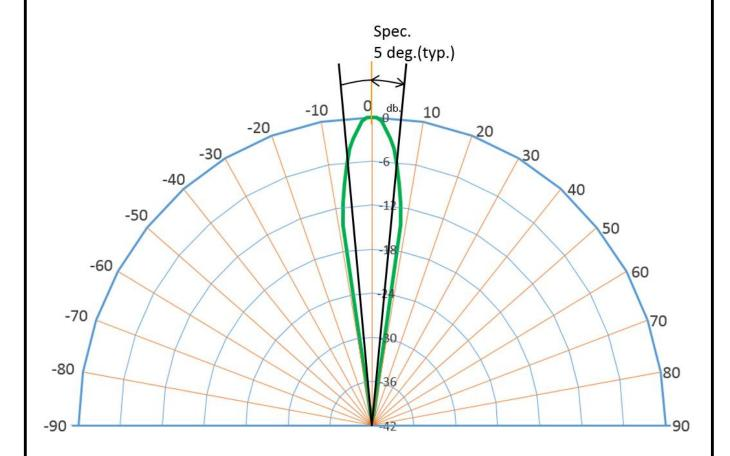
Unictron Technologies Corporation

Website: www.unictron.com

SPECIFICATION IS THE PROPERTY OF UNICTRON TECHNOLOGIES CORPORATION AND MAY NOT BE REPRODUCED OR USED IN WHOLE OR IN PART WITHOUT WRITTEN PERMISSION FROM UNICTRON.

TITLE: A300A Air Transducer	DOCUMENT	H2KA300KA1CD00	REV.
	NO.		В

2.3 Typical directivity diagram

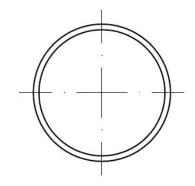


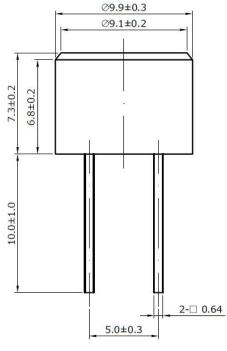
Unictron Technologies Corp.

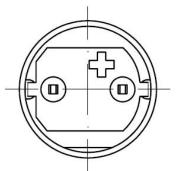
				\ D	/
TOLERANCES (UNLESS X = ± X.X = ± ANGLES = ±		Unict Technologie	fon es Corp.	詠業科技股份有限公司 Unictron Technologies Corp Website: www.unictron.com	oration
SCALE: free	UNIT: mm	THIS SPECIFIC	CATION	IS THE PROPERTY OF	UNICTRON
DRAWN By : Sam Chen	CHECKED BY: Long Chen	TECHNOLOGIES CORPORATION AND MAY NOT BE REPFOR USED IN WHOLE OR IN PART WITHOUT WRITTEN PE			
DESIGNED BY: Bryant Liao	APPROVED BY : Jeff Chang	FROM UNICTRON.			LINIOSION
TITLE: A300A Air Transducer		DOCUMENT	н	12KA300KA1CD00	REV.
		NO.			В

3. Dimensions:

Unit: mm







Unictron Technologies Corp.

2019-11-01

TOLERANCES (UNLESS SPECIFIED OTHERWISE)

 $X = \pm$

 $X.X = \pm$

X.XX =

 $ANGLES = \pm$

HOLE DIA = ±

SCALE: free

UNIT: mm

DRAWN By : Sam Chen

CHECKED BY: Long Chen

DESIGNED BY: Bryant Liao APPROVED BY: Jeff Chang

TITLE: A300A Air Transducer

_40	
	Unictron
	Technologies Corn

詠業科技股份有限公司 Center

Unictron Technologies Corporation

Website: www.unictron.com

THIS SPECIFICATION IS THE PROPERTY OF UNICTRON TECHNOLOGIES CORPORATION AND MAY NOT BE REPRODUCED OR USED IN WHOLE OR IN PART WITHOUT WRITTEN PERMISSION FROM UNICTRON.

DOCUMENT	H2KA300KA1CD00	REV.
NO.		В

4. Operation and storage conditions

Operating:

Temperature: -20°C to +70°C Maximum driving voltage: 50 V_{P-P}

Storage:

Temperature: -30°C to +70°C Relative Humidity: 30-80%

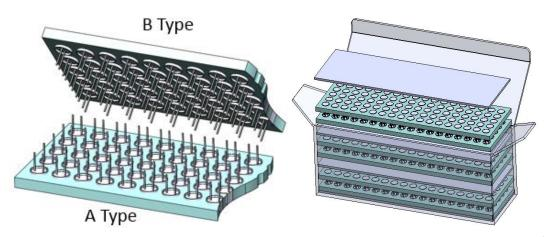
Storage area shall avoid sulfur-containing materials. Sulfur may cause corrosion of electrode

metals

5. Packing:

5.1 Inner box:

Dimensions	249 x 85 x 111 mm
Quantity of transducers	540 pcs (90 pcs x 6 holders)
Reference for gross weight	580 g



Ninety transducers in a holder

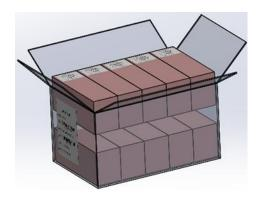
Six holders stacked in an inner box

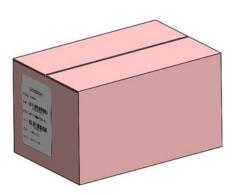
Technologies Corp.

$X = \pm$ $X \cdot X = \pm$	SPECIFIED OTHERWISE) X.XX = HOLE DIA = ±	Unict Technologie	lou	詠業科技股份有限公司	oration	
SCALE: free	UNIT : mm	THIS SPECIFIC	CATION	IS THE PROPERTY OF	UNICTRON	
DRAWN By : Sam Chen	CHECKED BY: Long Chen	TECHNOLOGIES CORPORATION AND MAY NOT BE R OR USED IN WHOLE OR IN PART WITHOUT WRITTEN				
DESIGNED BY: Bryant Liao	APPROVED BY : Jeff Chang	FROM UNICTRO	-	ON IN PART WITHOUT WRITTEN PERWISSIN		
TITLE : A300A Air Transducer		DOCUMENT	Н	2KA300KA1CD00	REV.	
		NO.			В	

5.2 Outer box:

Dimensions	445 x 260 x 238 mm
Quantity of inner box	10 boxes
Total quantity of transducers	5400 pcs
Reference for gross weight	6.5 kg





6. Notes and References

6.1 Piezoelectricity

When exposed to high temperature or high voltage, piezoceramic materials may lose its piezoelectric properties due to depolarization.

6.2 Soldering

Please use the soldering tip to mount the transducer onto circuit boards. The temperature of the soldering tip should not exceed 360°C with maximum soldering time of 3 seconds. The transducer is not designed for reflow soldering process. Do not put the transducer in the reflow oven.

2019-11-01

Technologies Corp.

TOLERANCES (UNLESS SPECIFIED OTHERWISE)				詠業科技	支股份有限公司	ument I Center			
	$X \cdot X X =$	Unict Technologie	ron	Unictron Technologies Corporation					
$ANGLES = \pm$	HOLE DIA = ±	Technologies Corp		Website: www.unictron.com					
SCALE: free	UNIT: mm	THIS SPECIFIC	CATION	IS THE	PROPERTY OF	UNICTRON			
DRAWN By : Sam Chen	CHECKED BY: Long Chen	TECHNOLOGIES CORPORATION AND MAY NOT BE REPRODUCED OR USED IN WHOLE OR IN PART WITHOUT WRITTEN PERMISSION							
DESIGNED BY: Bryant Liao	APPROVED BY: Jeff Chang FROM UNICTRON.								
TITLE : A300A Air Transducer		DOCUMENT	Н	2KA300	KA1CD00	REV.			
		NO.			В				

6.3 Electric connection

Do not connect transducer to DC voltage.

6.4 Installation

Noise may be induced when the transducer is subject to vibration. Please protect the transducer with buffer material at installation.

6.5 Not a water-proof device

The transducer is not hermetically sealed. Please don't expose to water, organic solvents, and corrosive gases. Please also keep the surface of the transducer clean, do not touch the surface with skin and do not clean the surface with organic solvent.

Unictron
Technologies Corp.

TOLERANCES (UNLESS SPECIFIED OTHERWISE)				詠業科技股份有限公司	ument I Center				
$X = \pm$ $X \cdot X = \pm$		Unictron Technologies Corp		Unictron Technologies Corp	oration				
$ANGLES = \pm$	HOLE DIA = ±	Technologies Corp		Website: www.unictron.com					
SCALE: free	UNIT: mm	THIS SPECIFIC	CATION	IS THE PROPERTY OF	UNICTRON				
DRAWN By : Sam Chen	OTTEORED DIT LONG OTTON	TECHNOLOGIES CORPORATION AND MAY NOT BE REPRODUCED OR USED IN WHOLE OR IN PART WITHOUT WRITTEN PERMISSION							
DESIGNED BY: Bryant Liao APPROVED BY: Jeff Chang FROM UNICTRON.									
TITLE : A300A Air Transducer		DOCUMENT	H2KA300KA1CD00	REV.					
		NO.			В				