## 75.0 x 8.5 x 0.15 (mm) 3G / GSM FPCB Antenna (WC75D0)

## **Engineering Specification**

1. Explanation of Product Number

H 2 B 4 K F 1 F 1 N 0 2 0 0

(1) (2) (3) (4) (5)



#### **Product Code:**

(1) Product Applications:

K: 3G/GSM

(2) Dimensions:

F1: 75.0 x 8.5 x 0.15 (mm)

(3) Material:

F:PI

(4) Working Frequencies:

1N: 824~960 & 1710~2170 MHz

(5) Antenna Series:

02: serial number

IPEX I Cable( $\phi$  1.13 mm),L=100 mm



## 詠業科技股份有限公司

Unictron Technologies Corporation
Website:www.unictron.com

THIS DRAWINGS AND SPECIFICATIONS ARE THE PROPERTY OF UNICTRON TECHNOLOGIES TON CORPORATION AND SHALL NOT BE REPRODUCED OR USED AS THE BASIS FOR THE MANUFACTURE OR SALE OF APPARATUS OR DEVICES WITHOUT 3/30 PERMISSION

Document Control

Prepared by : Xenia Designed by : Tom Checked by : Chinling Approved by : Herbert

TITLE: 75.0 x 8.5 x 0.15 (mm) 3G / GSM FPCB Antenna (WC75D0) Engineering Specification

DOCUMENT NO.

H2B4KF1F1N0200

#### 2. Features

- \* Stable and reliable in performances
- \* Compact size
- \* RoHS compliance

### 3. Applications

- \* Machine-to-machine wireless communication.
- \* Smart home devices.
- \* GSM/3G position routers &tracking systems.

### 4. Description

Unictron's WC75D0 FPCB antenna is designed for cellular 3G / GSM bands applications, covering frequencies 824~960 MHz & 1710~2170 MHz. Fabricated with proprietary design and processes, WC75D0 shows excellent performance and is fully compatible.

#### 5. Electrical Specifications

(Antenna is attached on a 2.0mm-thick ABS + PC material plate)

5-1. Electrical Table (824~960 MHz Band)

Characteri	stics	Specifications	Unit			
Outline Dimensions		75.0 x 8.5 x 0.15	mm			
Working Frequency		824~960 M				
VSWR		3 Max. (typical)				
Characteristic Impeda	nce	50	Ω			
Polarization		Linear Polarization				
Peak Gain	(@890 MHz)	0.8 (typical)	dBi			
Efficiency	(@690 MHZ)	46 (typical)	%			



## 詠業科技股份有限公司

Unictron Technologies Corporation
Website:www.unictron.com

THIS DRAWINGS AND SPECIFICATIONS ARE THE PROPERTY OF UNICTRON TECHNOLOGICATION CORPORATION AND SHALL NOT BE REPRODUCED OR USED AS THE BASIS FOR THE MANUFACTURE OR SALE OF APPARATUS OR DEVICES WITHOUT 3/30 PERMISSION

Document Control

Prepared by : Xenia Designed by : Tom Checked by : Chinling Approved by : Herbert

TITLE: 75.0 x 8.5 x 0.15 (mm) 3G / GSM FPCB Antenna (WC75D0) Engineering Specification

DOCUMENT NO.

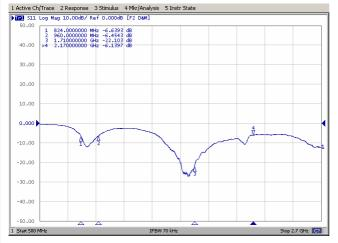
H2B4KF1F1N0200

5-2. Electrical Table (1710~2170 MHz Band)

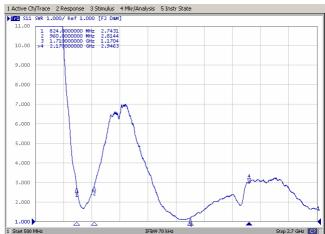
Characteri	stics	Specifications	Unit				
Working Frequency		1710~2170	MHz				
VSWR		3 Max. (typical)					
Characteristic Impedar	nce	50	Ω				
Polarization		Linear Polarization					
Peak Gain	(@1950 MHz)	2.7 (typical)	dBi				
Efficiency	(@1950 MH2)	64 (typical)	%				

#### 5-3. Return Loss & VSWR

#### Return Loss



#### **VSWR**





## 詠業科技股份有限公司

Unictron Technologies Corporation Website:www.unictron.com

THIS DRAWINGS AND SPECIFICATIONS ARE THE PROPERTY OF UNICTRON TECHNOLOGICATION CORPORATION AND SHALL NOT BE REPRODUCED OR USED AS THE BASIS FOR THE MANUFACTURE OR SALE OF APPARATUS OR DEVICES WITHOUT 3/30 PERMISSION

Control

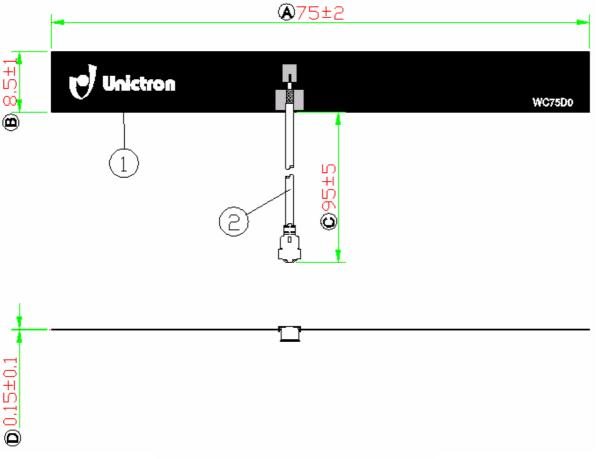
Prepared by : Xenia Designed by : Tom Checked by : Chinling Approved by : Herbert

TITLE: 75.0 x 8.5 x 0.15 (mm) 3G / GSM FPCB Antenna (WC75D0) Engineering Specification

DOCUMENT NO.

H2B4KF1F1N0200

## 6. Antenna Dimensions (unit: mm)



#### NOTE:

1.All materials are RoHS compliant.

2." A~D" Critical Dimensions.

3."( )" Reference Dimensions.

Item	Name	Material	Color	Q'ty
1	FPCB	PI	Black	1
2	IPEX Connector(MHF I)_Cable1.13mm	FEP	Gray	1



## 詠業科技股份有限公司

Unictron Technologies Corporation Website:www.unictron.com

THIS DRAWINGS AND SPECIFICATIONS ARE THE PROPERTY OF UNICTRON TECHNOLOGIES TON CORPORATION AND SHALL NOT BE REPRODUCED OR USED AS THE BASIS FOR THE MANUFACTURE OR SALE OF APPARATUS OR DEVICES WITHOUT 3/30 PERMISSION

Document
Control

Prepared by : Xenia Designed by : Tom Checked by : Chinling Approved by : Herbert

TITLE: 75.0 x 8.5 x 0.15 (mm) 3G / GSM FPCB Antenna (WC75D0) Engineering Specification

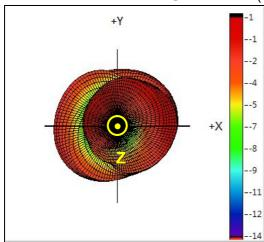
DOCUMENT NO.

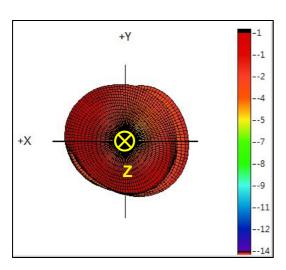
H2B4KF1F1N0200

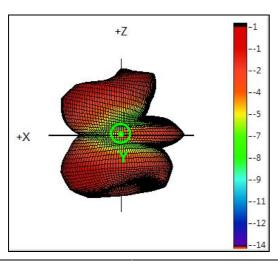
#### 7. Radiation Pattern

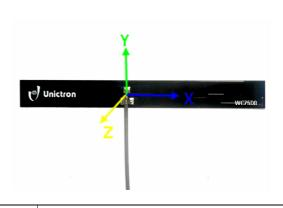
#### 7-1. 824~960 MHz Band

7-1-1. 3D Gain Pattern @ 890 MHz (unit: dBi)











## 詠業科技股份有限公司

Unictron Technologies Corporation Website:www.unictron.com

THIS DRAWINGS AND SPECIFICATIONS ARE THE PROPERTY OF UNICTRON TECHNOLOGIES TON CORPORATION AND SHALL NOT BE REPRODUCED OR USED AS THE BASIS FOR THE MANUFACTURE OR SALE OF APPARATUS OR DEVICES WITHOUT 3/30 PERMISSION

Control

Prepared by : Xenia Designed by : Tom Checked by : Chinling Approved by : Herbert

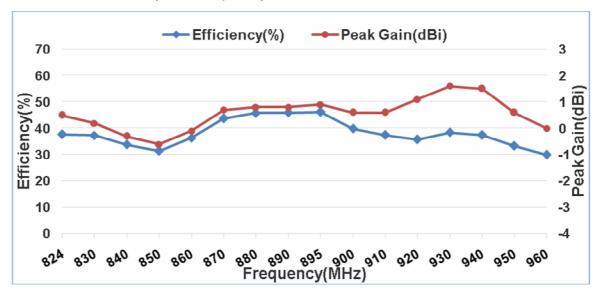
TITLE: 75.0 x 8.5 x 0.15 (mm) 3G / GSM FPCB Antenna (WC75D0) Engineering Specification

DOCUMENT NO.

H2B4KF1F1N0200

7-1-2. 3D Efficiency Table																
Frequency(MHz)	824	830	840	850	860	870	880	890	895	900	910	920	930	940	950	960
Efficiency(dB)	-4.2	-4.3	-4.7	-5.0	-4.4	-3.6	-3.4	-3.4	-3.4	-4.0	-4.3	-4.5	-4.1	-4.3	-4.8	-5.2
Efficiency(%)	37.7	37.4	33.8	31.4	36.4	43.8	45.9	46.0	46.2	39.9	37.5	35.8	38.5	37.5	33.3	29.9
Peak Gain(dBi)	0.5	0.2	-0.3	-0.6	-0.1	0.7	0.8	0.8	0.9	0.6	0.6	1.1	1.6	1.5	0.6	0.0

#### 7-1-3. 3D Efficiency vs. Frequency





# 詠業科技股份有限公司

Unictron Technologies Corporation Website:www.unictron.com

THIS DRAWINGS AND SPECIFICATIONS ARE THE PROPERTY OF UNICTRON TECHNOLOGIES tron CORPORATION AND SHALL NOT BE REPROPULED OR USED AS THE BASIS FOR THE MANUFACTURE OF SALE OF APPARATUS OR DEVICES WITHOUTS/30 PERMISSION

Document Control

Prepared by : Xenia Designed by : Tom Checked by : Chinling Approved by : Herbert

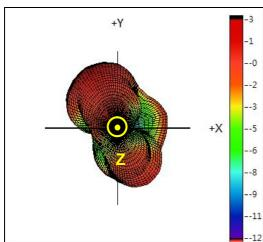
TITLE: 75.0 x 8.5 x 0.15 (mm) 3G / GSM FPCB Antenna (WC75D0) Engineering Specification

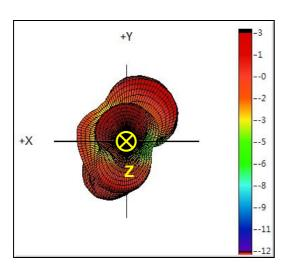
DOCUMENT NO.

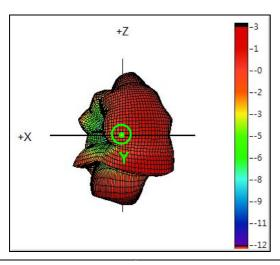
H2B4KF1F1N0200

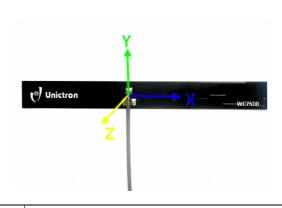
#### 7-2. 1710~2170 MHz Band

7-2-1.3D Gain Pattern @ 1950 MHz (unit: dBi)











# 詠業科技股份有限公司

Unictron Technologies Corporation Website:www.unictron.com

THIS DRAWINGS AND SPECIFICATIONS ARE THE PROPERTY OF UNICTRON TECHNOLOGIESTON CORPORATION AND SHALL NOT BE REPRODUCED OR USED AS THE BASIS FOR THE MANUFACTURE OR SALE OF APPARATUS OR DEVICES WITHOUS/30 PERMISSION

Control

Prepared by : Xenia Designed by : Tom Checked by : Chinling Approved by : Herbert

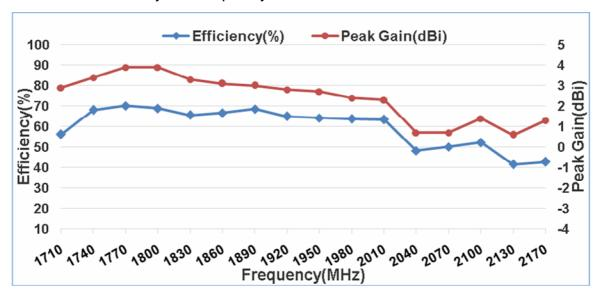
TITLE: 75.0 x 8.5 x 0.15 (mm) 3G / GSM FPCB Antenna (WC75D0) Engineering Specification

DOCUMENT NO.

H2B4KF1F1N0200

7-2-2. 3D Efficiency Table																
Frequency(MHz)	1710	1740	1770	1800	1830	1860	1890	1920	1950	1980	2010	2040	2070	2100	2130	2170
Efficiency(dB)	-2.5	-1.7	-1.5	-1.6	-1.8	-1.8	-1.6	-1.9	-1.9	-2.0	-2.0	-3.2	-3.0	-2.8	-3.8	-3.7
Efficiency(%)	56.2	68.1	70.2	68.9	65.6	66.7	68.6	65.0	64.3	63.7	63.5	48.3	50.2	52.4	41.5	42.9
Peak Gain(dBi)	2.9	3.4	3.9	3.9	3.3	3.1	3.0	2.8	2.7	2.4	2.3	0.7	0.7	1.4	0.6	1.3

### 7-2-3. 3D Efficiency vs. Frequency





# 詠業科技股份有限公司

Unictron Technologies Corporation Website:www.unictron.com

THIS DRAWINGS AND SPECIFICATIONS ARE THE PROPERTY OF UNICTRON TECHNOLOGISSTON CORPORATION AND SHALL NOT BE REPRODUCED OR USED AS THE BASIS FOR THE MANUFACTURE OF SALE OF APPARATUS OR DEVICES WITHOUT 5/30 PERMISSION

Document Control

Prepared by : Xenia Designed by : Tom Checked by : Chinling Approved by : Herbert

TITLE: 75.0 x 8.5 x 0.15 (mm) 3G / GSM FPCB Antenna (WC75D0) Engineering Specification

DOCUMENT NO.

H2B4KF1F1N0200